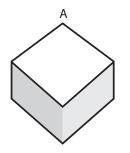
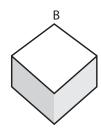
### **Dimensions**

# **Installation Patterns**





## Size(s):

11 3/4 11 3/4 23/8 7 3/4  $7^{3/4}$ 23/8 Stones/cube: A = 108B = 250


A =108 B =105 Square Foot/Cube:

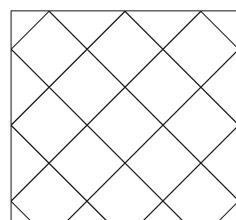
Stones per square foot: A = 1 B = 2.4

Thickness: 23/8 (6cm)

Weight: 25lbs. per sq. ft. (appx.)


Designed to meet ASTM C-936 specifications





Diamond 45°

# **Running Bond**



# **Applications**

Commercial/ Residential Industrial Driveways Parking Lots **Patios** Streetscapes **Pool Decks** Street Entrances Sidewalks **Ports** Steps, Risers

Medians Crosswalks

Vehicle Showrooms

Due to variable physical properties of the ingredients used to make concrete pavers, color or shade variations may occur.

1735 SE Federal Highway Stuart, FL 34994 Ph. 772.223.7287 Fx. 772.223.7227

