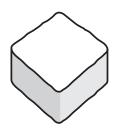
# Royal Castlescape



#### **Dimensions**

# **Installation Patterns**



### Size(s):

9 3/8 x 9 3/8 x 2 3/8 **Stones/cube:** 160


**Square Foot/Cube:** 98

**Stones per square foot:** 1.64

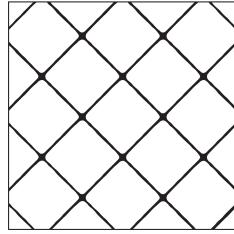
**Thickness:** 2 3/8 (6cm)

Weight: 25lbs. per sq. ft. (appx.)


Designed to meet ASTM C-936 specifications



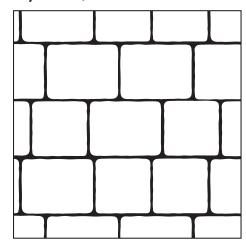
#### Diamond 45°



# Running Bond



#### **Royal Castle/Grand Castle Random**



## **Applications**

#### Residential

Driveways Patios Pool Decks Sidewalks

Sidewalks Steps, Risers

Due to variable physical properties of the ingredients used to make concrete pavers, color or shade variations may occur.

1735 SE Federal Highway Stuart, FL 34994 Ph. 772.223.7287 Fx. 772.223.7227

